Course compilation for MATC12 "ODE 1" HT 2021

Course coordinator: Nils Dencker

Number of students: 26 registered students.

Grades: 9 G, 9 VG of 18 taking the exam and the reexam.

Evaluation

I. Summary of Course Evaluation

Total number of answers: 4

Short summary of the result: Unfortunately, only about 15% did the course evaluation, which is lower than last time (20%), but 25% of the students that took the written exam did the evaluation. The reason could be that the majority of the students were exchange students, who are going back home and thus may not be so interested in improving the course. The low response rate makes it hard to draw any valid conclusions of the evaluation.

It still seems like the students spend too little time on the course, since all the students that answered worked 11-21 hours a week on the course, which was scheduled at half speed. It was 75% who felt that they had been relatively active on the course, which was more than last time, and 75% of them thought it had been a reasonable workload, which was less.

All of the respondents thought that the prerequisites were fairly sufficient for the course, 75% thought the course worked well, which was more than last time, and 50% thought it was clear what was expected of them, which was less. 75% felt that the literature helped and 25% that the exercises helped, which was less than last time. All of them felt that the exam matched the content and level of the course.

50% thought that the course has made them more confident in tackling unfamiliar problems, but no one thought that working in groups helped, which was less than last time. 75% thought that the course had increased their reading and writing skills, but only 25% thought that it increased their verbal skills, which was less.

75% were satisfied with the quality of the course, about the same as last time.

II. Evaluation of changes since last course

The number of registered students was less than a half of what it was the last time the course were given. The ongoing pandemic could have influenced the registration since there were less foreign students and no zoom lectures. The smaller number of students could have impaired the working in groups.

III. Proposed changes to the next course

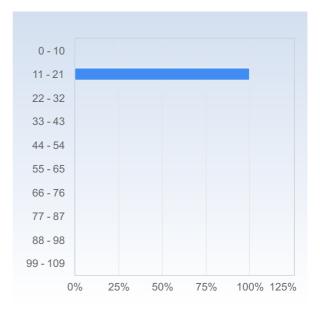
There were no suggestions for changes from the students.

2021-12-28, compiled by Nils Dencker



On average, how many hours per week have I spent on this course (including lectures, problem sessions, etc):

| On average, how many hours per week have I spent on | Number of |
|--|------------|
| this course (including lectures, problem sessions, etc): | responses |
| 0 - 10 | 0 (0,0%) |
| 11 - 21 | 3 (100,0%) |
| 22 - 32 | 0 (0,0%) |
| 33 - 43 | 0 (0,0%) |
| 44 - 54 | 0 (0,0%) |
| 55 - 65 | 0 (0,0%) |
| 66 - 76 | 0 (0,0%) |
| 77 - 87 | 0 (0,0%) |
| 88 - 98 | 0 (0,0%) |
| 99 - 109 | 0 (0,0%) |
| Total | 3 (100,0%) |

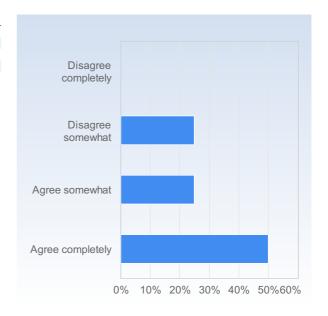


Mean Standard Deviation
On average, how many hours per week have I spent on this course (including lectures, problem sessions, etc): 15,0 2,0

About me

I have participated actively in the course

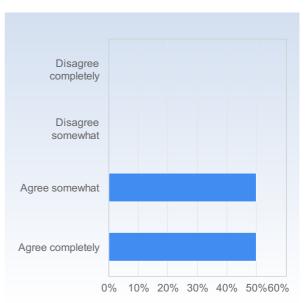
| I have participated actively in the course | Number of responses |
|--|---------------------|
| Disagree completely | 0 (0,0%) |
| Disagree somewhat | 1 (25,0%) |
| Agree somewhat | 1 (25,0%) |
| Agree completely | 2 (50,0%) |
| Total | 4 (100,0%) |



| | Mean | Standard Deviation |
|--|------|--------------------|
| I have participated actively in the course | 3.3 | 1.0 |

My prior knowledge has been sufficient to be able to learn the contents of this course

| My prior knowledge has been sufficient to be able to | Number of |
|--|------------|
| learn the contents of this course | responses |
| Disagree completely | 0 (0,0%) |
| Disagree somewhat | 0 (0,0%) |
| Agree somewhat | 2 (50,0%) |
| Agree completely | 2 (50,0%) |
| Total | 4 (100.0%) |

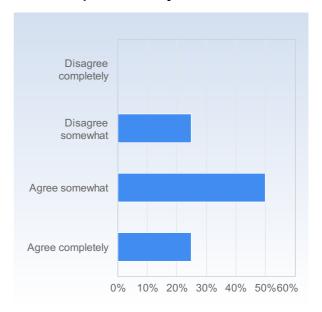


| | Mean | Standard Deviation |
|--|------|--------------------|
| My prior knowledge has been sufficient to be able to learn the contents of this course | 3,5 | 0,6 |

On the teaching of the course

The way the course was taught worked well for me and helped me do my best

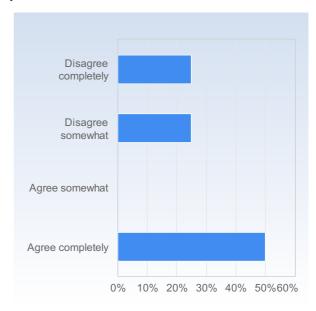
| The way the course was taught worked well for me | Number of |
|--|------------|
| and helped me do my best | responses |
| Disagree completely | 0 (0,0%) |
| Disagree somewhat | 1 (25,0%) |
| Agree somewhat | 2 (50,0%) |
| Agree completely | 1 (25,0%) |
| Total | 4 (100,0%) |



| | Mean | Standard Deviation |
|---|------|--------------------|
| The way the course was taught worked well for me and helped me do my best | 3,0 | 0,8 |

It was clear throughout the course what was expected of me

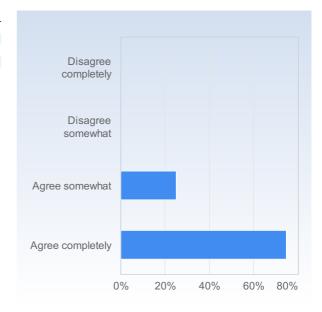
| It was clear throughout the course what was | Number of |
|---|------------|
| expected of me | responses |
| Disagree completely | 1 (25,0%) |
| Disagree somewhat | 1 (25,0%) |
| Agree somewhat | 0 (0,0%) |
| Agree completely | 2 (50,0%) |
| Total | 4 (100.0%) |



| | Mean | Standard Deviation |
|--|------|--------------------|
| It was clear throughout the course what was expected of me | 2.8 | 1.5 |

The course had a reasonable workload

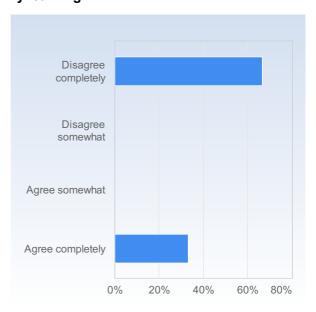
| The course had a reasonable workload | Number of responses |
|--------------------------------------|---------------------|
| Disagree completely | 0 (0,0%) |
| Disagree somewhat | 0 (0,0%) |
| Agree somewhat | 1 (25,0%) |
| Agree completely | 3 (75,0%) |
| Total | 4 (100,0%) |



| | Mean | Standard Deviation |
|--------------------------------------|------|--------------------|
| The course had a reasonable workload | 3,8 | 0,5 |

The homework/hand-ins/projects really helped my learning

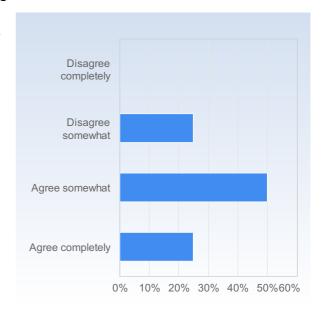
| The homework/hand-ins/projects really helped | Number of |
|--|------------|
| my learning | responses |
| Disagree completely | 2 (66,7%) |
| Disagree somewhat | 0 (0,0%) |
| Agree somewhat | 0 (0,0%) |
| Agree completely | 1 (33,3%) |
| Total | 3 (100,0%) |



| | Mean | Standard Deviation |
|--|------|--------------------|
| The homework/hand-ins/projects really helped my learning | 2,0 | 1,7 |

The course literature really helped my learning

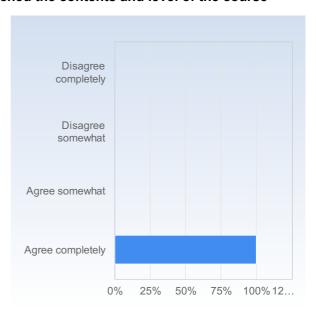
| The course literature really helped my | Number of |
|--|------------|
| learning | responses |
| Disagree completely | 0 (0,0%) |
| Disagree somewhat | 1 (25,0%) |
| Agree somewhat | 2 (50,0%) |
| Agree completely | 1 (25,0%) |
| Total | 4 (100,0%) |



| | Mean | Standard Deviation |
|---|------|--------------------|
| The course literature really helped my learning | 3.0 | 0.8 |

The contents and level of the examination matched the contents and level of the course

| The contents and level of the examination matched | Number of |
|---|------------|
| the contents and level of the course | responses |
| Disagree completely | 0 (0,0%) |
| Disagree somewhat | 0 (0,0%) |
| Agree somewhat | 0 (0,0%) |
| Agree completely | 4 (100,0%) |
| Total | 4 (100,0%) |

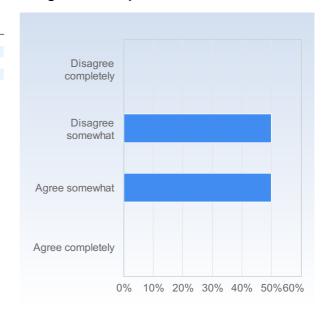


| | Mean | Standard Deviation |
|--|------|--------------------|
| The contents and level of the examination matched the contents and level of the course | 4,0 | 0,0 |

On the development of generic skills

As a result this course, I feel confident about tackling unfamiliar problems

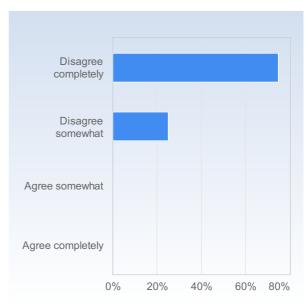
| As a result this course, I feel confident about | Number of |
|---|------------|
| tackling unfamiliar problems | responses |
| Disagree completely | 0 (0,0%) |
| Disagree somewhat | 2 (50,0%) |
| Agree somewhat | 2 (50,0%) |
| Agree completely | 0 (0,0%) |
| Total | 4 (100,0%) |



| | Mean | Standard Deviation |
|--|------|--------------------|
| As a result this course, I feel confident about tackling unfamiliar problems | 2,5 | 0,6 |

As a result this course, I feel more confident working on mathematical problems as part of a group

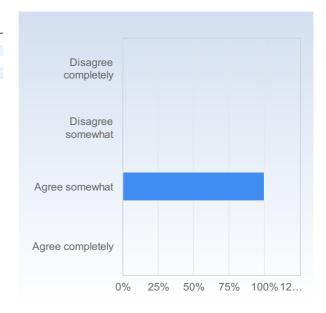
| As a result this course, I feel more confident working | Number of |
|--|------------|
| on mathematical problems as part of a group | responses |
| Disagree completely | 3 (75,0%) |
| Disagree somewhat | 1 (25,0%) |
| Agree somewhat | 0 (0,0%) |
| Agree completely | 0 (0,0%) |
| Total | 4 (100,0%) |



| | Mean | Standard Deviation |
|--|------|--------------------|
| As a result this course, I feel more confident working on mathematical problems as part of a group | 1,3 | 0,5 |

The course has increased my ability to read a mathematical text

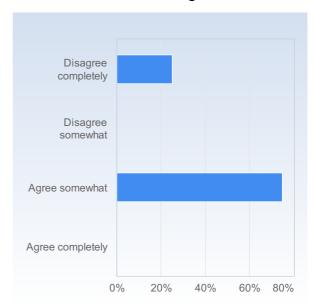
| The course has increased my ability to read a | Number of |
|---|------------|
| mathematical text | responses |
| Disagree completely | 0 (0,0%) |
| Disagree somewhat | 0 (0,0%) |
| Agree somewhat | 4 (100,0%) |
| Agree completely | 0 (0,0%) |
| Total | 4 (100.0%) |



| | Mean | Standard Deviation |
|---|------|--------------------|
| The course has increased my ability to read a mathematical text | 3.0 | 0.0 |

The course has increased my ability to communicate mathematics in writing

| The course has increased my ability to | Number of |
|--|------------|
| communicate mathematics in writing | responses |
| Disagree completely | 1 (25,0%) |
| Disagree somewhat | 0 (0,0%) |
| Agree somewhat | 3 (75,0%) |
| Agree completely | 0 (0,0%) |
| Total | 4 (100,0%) |



| | Mean | Standard Deviation |
|---|------|--------------------|
| The course has increased my ability to communicate mathematics in writing | 2,5 | 1,0 |

Course compilation for MATC12 "ODE 1" HT 2021

Course coordinator: Nils Dencker

Number of students: 26 registered students.

Grades: 9 G, 9 VG of 18 taking the exam and the reexam.

Evaluation

I. Summary of Course Evaluation

Total number of answers: 4

Short summary of the result: Unfortunately, only about 15% did the course evaluation, which is lower than last time (20%), but 25% of the students that took the written exam did the evaluation. The reason could be that the majority of the students were exchange students, who are going back home and thus may not be so interested in improving the course. The low response rate makes it hard to draw any valid conclusions of the evaluation.

It still seems like the students spend too little time on the course, since all the students that answered worked 11-21 hours a week on the course, which was scheduled at half speed. It was 75% who felt that they had been relatively active on the course, which was more than last time, and 75% of them thought it had been a reasonable workload, which was less.

All of the respondents thought that the prerequisites were fairly sufficient for the course, 75% thought the course worked well, which was more than last time, and 50% thought it was clear what was expected of them, which was less. 75% felt that the literature helped and 25% that the exercises helped, which was less than last time. All of them felt that the exam matched the content and level of the course.

50% thought that the course has made them more confident in tackling unfamiliar problems, but no one thought that working in groups helped, which was less than last time. 75% thought that the course had increased their reading and writing skills, but only 25% thought that it increased their verbal skills, which was less.

75% were satisfied with the quality of the course, about the same as last time.

II. Evaluation of changes since last course

The number of registered students was less than a half of what it was the last time the course were given. The ongoing pandemic could have influenced the registration since there were less foreign students and no zoom lectures. The smaller number of students could have impaired the working in groups.

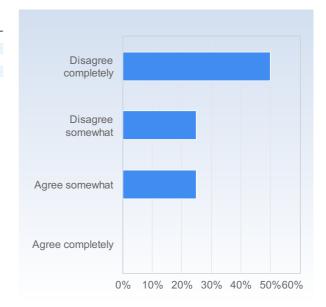
III. Proposed changes to the next course

There were no suggestions for changes from the students.

2021-12-28, compiled by Nils Dencker

The course has increased my ability to communicate mathematics orally

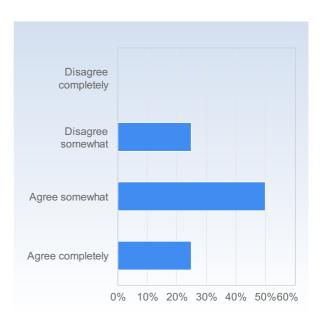
| The course has increased my ability to | Number of |
|--|------------|
| communicate mathematics orally | responses |
| Disagree completely | 2 (50,0%) |
| Disagree somewhat | 1 (25,0%) |
| Agree somewhat | 1 (25,0%) |
| Agree completely | 0 (0,0%) |
| Total | 4 (100,0%) |



| | Mean | Standard Deviation |
|---|------|--------------------|
| The course has increased my ability to communicate mathematics orally | 1.8 | 1.0 |

In conclusion

| Overall I was satisfied with the quality of the | Number of |
|---|------------|
| course | responses |
| Disagree completely | 0 (0,0%) |
| Disagree somewhat | 1 (25,0%) |
| Agree somewhat | 2 (50,0%) |
| Agree completely | 1 (25,0%) |
| Total | 4 (100,0%) |



| | Mean | Standard Deviation |
|--|------|--------------------|
| Overall I was satisfied with the quality of the course | 3,0 | 0,8 |