Course evaluation report - CEQ, FMSN65

Basic facts

Course name	Quantitative Risk Management Using Copulas		
Course code	FMSN65	Study hours according	
ECTS credits	7.5 hp	the curricula	•••
Year	202122	Lectures	28 h
Study period the course was finished	HT_LP2	Group work	14 h
_	_	Laboratories	9 h
Programme	all	Time with	1.1
Registrated students	13	supervisor	1 h
Number answers and response rate	3 / 23 %	Self study time	120 h
Number answers from males	2	zen staaj tiine	12011
Number answers from females	1		

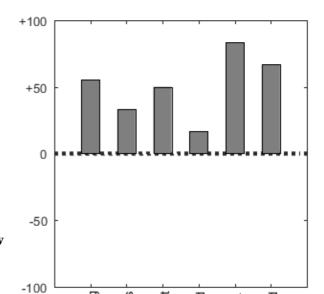
Since less than 20 students have answared the questionnaire no statistical significance tests have been made.

Summary of questionnaires

The CEQ-score span between -100 och +100, there -100 means that "I fully disagree to the statement" and +100 "I fully agree to the statement".

Presence at teaching

Part of teaching	Number S	Share
0 %	0	0 %
20 %	0	0 %
40 %	0	0 %
60 %	0	0 %
80 %	2	67 %
100 %	1	33 %



Approp. Assessment

Q26 Overall satisfied

217 Course imp. f. edu.

CEQ-scales & special questions

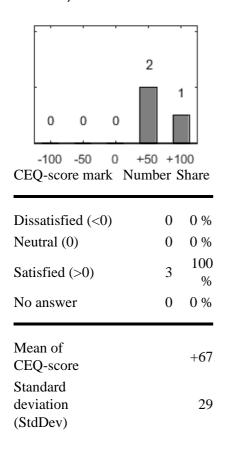
Scale	CEQ-score	StdDev
Good Teaching	+56	34
Clear Goals and Standards	+33	14
Appropriate Assessment	+50	13
Appropriate Workload	+17	26
Generic Skills	+53	17
Special questions		
The course seems important for my edu.	+83	29
Overall, I am satisfied with this course	+67	29

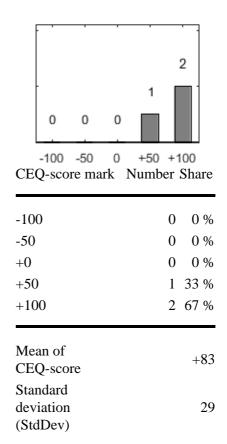
2022-02-07

Good Teaching

Distribution of the answers from question 26: "Overall, I am satisfied with this course"

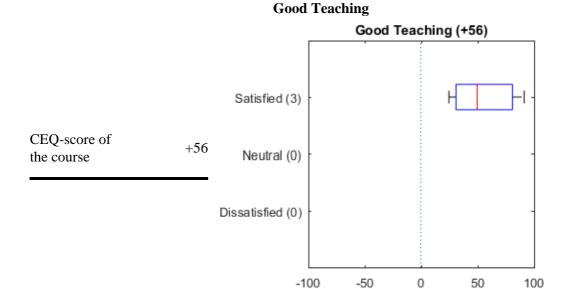
Distribution of the answers from question 17: "The course seems important for my education"





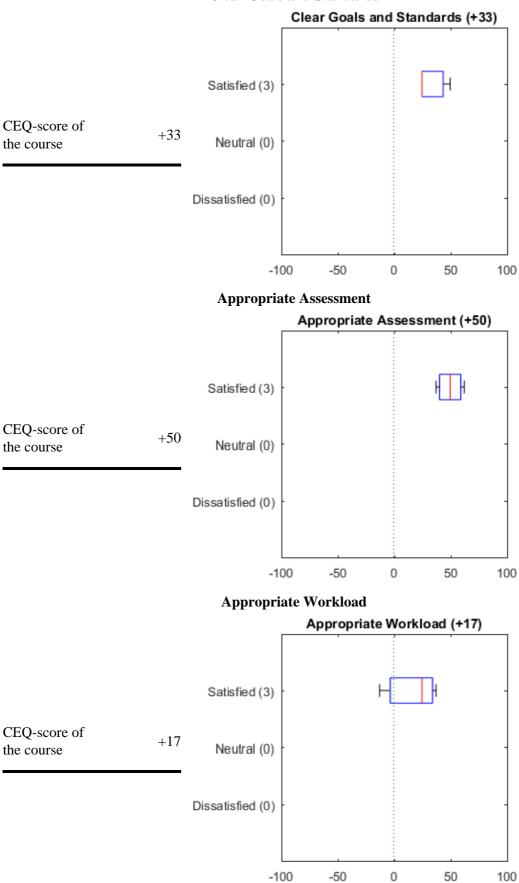
Summary scales divided on satisfaction

Statistical examination has not been done due to at least two groups consist of less than five students



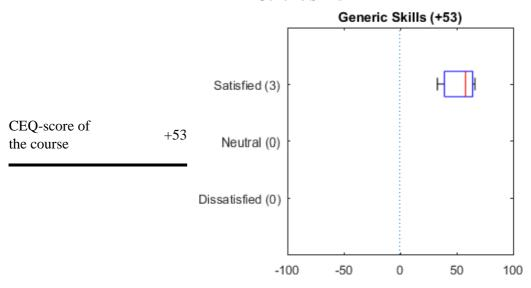
2022-02-07 2/9

Clear Goals and Standards



2022-02-07 3/9

Generic Skills



Answers to each question

The questions in bold are reverse positive.

Statistical examination between dissatisfied and satisfied has not been done due to at least one of the groups consist of less than five students

Good Teaching (+56)

Question	CEQ-score	Histogram
3. The teaching has motivated me to do my best	+50	0 0 0 0
7. During the course I have received many valuable comments on my achievements	+17	-100 -50 0 +50 +100 1 1 1 0 0 0 1 -100 -50 0 +50 +100
15. The teachers made a real effort to understand the problems and difficulties one might be having in this course	+67	2 1 0 0 0 1 1 -100 -50 0 +50 +100

2022-02-07 4/9

18. The teaching staff normally gave me helpful feedback on the progress of my work

+33 0 0 0 1 1 1 1 -100 -50 0 +50 +100

19. My lecturers were extremely good at explaining things

21. The teachers on the course worked hard to make the subject interesting

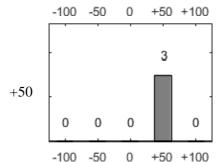
Clear Goals and Standards (+33)

Question CEQ-score Histogram

1. It was easy to know the standard of work expected

+50

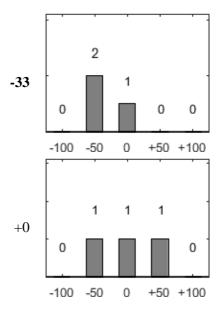
6. I usually had a clear idea of where I was going and what was expected of me in this course



2022-02-07 5/9

13. It was often hard to discover what was expected of me in this course

25. The teachers made it clear right from the start what they expected from the students



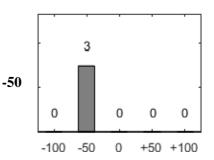
-100 -50 0 +50 +100

Appropriate Assessment (+50)

Question	CEQ-score	Histogram
8. To do well in this course all you really needed was a good memory	-33	2 1 0 0
12. The teachers seemed more interested in testing what I had memorised than what I had understood	-50	-100 -50 0 +50 +100 3 0 0 0 0 -100 -50 0 +50 +100
16. The assessment methods employed in this course required an in-depth understanding of the course content	+67	2 0 0 0

2022-02-07 6/9

20. Too much of the assessment was just about facts



Appropriate Workload (+17)

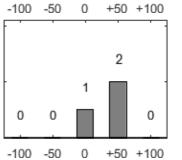
Question **CEQ-score** Histogram

4. The workload has been much too heavy

2 +33 0 0 0

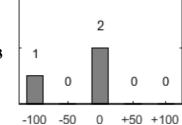
14. I was generally given enough time to understand the things I had to learn

+33



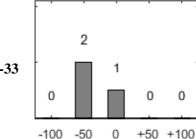
22. There was a lot of pressure on me as a student in this course

-33



24. The sheer volume of work in this course made it impossible to comprehend everything thoroughly

-33



7/9 2022-02-07

Generic Skills (+53)

Question	CEQ-score	Histogram
2. The course has developed my problem-solving skills	+83	2 1 0 0 0 0 -100 -50 0 +50 +100
5. The course has sharpened my analytic skills	+67	2 1 0 0 0 1 1 -100 -50 0 +50 +100
9. The course helped me develop my ability to work in a group	+0	1 1 1 0 0 -100 -50 0 +50 +100
10. The course has made me feel more confident about tackling new and unfamiliar problems	+67	2 1 0 0 0 1 1 -100 -50 0 +50 +100
11. The course has improved my skills in written communication	+67	2 1 0 0 0 1 1 -100 -50 0 +50 +100
23. The course has helped me to develop the ability to plan my work	+33	2 1 0 0 0 -100 -50 0 +50 +100

2022-02-07 8/9

Free text answers

The free text answers are pre-reviewed by the students' representives.

What were the best aspects of the course

Satisfied students

I liked the course in general!

Engagerad lärare som förklarat på ett bra sett hur teorin kan användas i verkligheten

Neutral students

Dissatisfied students

What aspects of the course are most in need of improvement?

Satisfied students

Way too time consuming computer labs. Maybe half of the exercises would be more reasonable.

Lite mer dokument som hjälp inför labbarna. Kanske hade man kunnat få ut den kod/programmeringstips som visades på labbföreläsningarna. Väldigt mycket glöms nämligen bort från en föreläsning om R kod och man hinner inte skriva ner allting från genomgångarna om labbarna.

Neutral students

Dissatisfied students

2022-02-07 9/9